

Obstetrics and Gynecology Examination Table

DG-325

Obstetrics and Gynecology Treatment Tables for a Wide Range of Areas Including Consultation, Procedures, and Testing

> Heel rest is an accessory sold separately. The product shown is DG-325 ES19 (Baby Pink).

Color Selection

IF



ES19 (Baby Pink)



ES9 (Ivory)



ES29 (Blue)

Features

The Procedure Tray Is Equipped with a Sliding Function to Collect Body Fluids and Cleaning Solution that Splash Over a Wide Area.



The Electrohydraulic System Minimizes Vibration and Shock.



The Shape and Cushioning of the Upholstery Reduce the Burden of the Patient's Examination Position.



The Wireless Foot Control Eliminates the Stress Caused by Foot Control Wire in the Space Around the Table Base.



Infrared light transmitting through 360° allows the Foot Control to be positioned and angled in a wide range of locations during treatment.

A Single Press of the Switch Moves the Table to the Programmed Setting or Return Position, Assisting efficient Medical Treatment.



Highest: 995 mm to Lowest: 495 mm

The lowest positioning height makes it easy for elderly patient to get on and off the table.

An Auxiliary Switch is Provided on the Main Unit without the Use of a Foot Control.

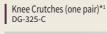


optional items attached:

D٠ Table Lifts to Programmed Height.

Table Returns to Its Lowest Height.

Option



Heel Supports (one pair) *1 DG-325-B











Drain Buckets

Small (5 L), Large (10 L)



Arm Board*2

Instrument Holder (two pcs.) 1P06Z5A0



Plastic Seat Cover



Side Fence*2



Cusco Holder





Sample image of the unit with the following

knee crutches, side rails, and a side fence

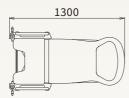
*1: Knee crutches and heel supports come with straps.

*2: Side rails (DG-325-A-SR) are required to install arm baord and side fence. Side rails (DG-325-A-SR) are sold separately and are included for both sides in one unit.

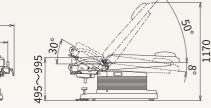
Specifications

Sheet Rolls

(12-roll pack)







Non-continuous operation. Maximum operating time: 3 minutes, duty cycle: 1:5*

Seat Lifting Range 495 ~ 995 mm -8° ~ 50° Backrest Angle Range 0°~30° Seat Angle Range Seat Lift to the Preset Position / Seat Return to the Lowest Position Available / Available AC 110 V, 50/60 Hz, 470/620 VA Electrical Rating AC 120 V, 50/60 Hz, 510/680 VA AC 220 V, 50/60 Hz, 550/620 VA AC 230 V, 50/60 Hz, 550/580 VA AC 240 V, 50/60 Hz, 530/600 VA Product Weight 135 kg

Operation mode

(Unit:mm)

* Duty cycle is the ratio of downtime to continuous operating time of the hydraulic motor. (It varies with the ambient temperature.)

Standard accessories •1 Headrest Cushion •1 Foot Control •1 Drain Hose (with a band) •1 Douche Tray (with wire netting) •1 Plastic Seat Cover



https://medical.takarabelmont.co.jp/